Idaho has two regional Continuum of Cares that are charged with coordinating a system response for housing and services funding for homeless families and individuals within their geography:

Boise City/Ada County,

Our Path Home

Idaho Balance of State,


Idaho Homelessness

Coordinating Committee



# Our Path Home

The public-private partnership working to end homelessness in Ada County, governed by the Executive Committee.













## **Housing First**

prioritizes providing
 permanent housing to
 people experiencing
 homelessness as the first
 step

#### **Diversion Trained**

 helps people identify and access alternatives to homelessness and resolve their immediate housing crisis

#### **Trauma Informed**

care that emphasizes
 understanding,
 compassion, and
 responding to the effects
 of all types of trauma

#### Collaborative

 a single team to plan and provide effective use of community-wide resources



























# **Saint Alphonsus**



















**OTHER** 







Our Path Home


HOUSING CRISIS HOTLINE





Our Path Home

OUTREACH



Our Path Home

CONNECT



RAPID RESOLUTION

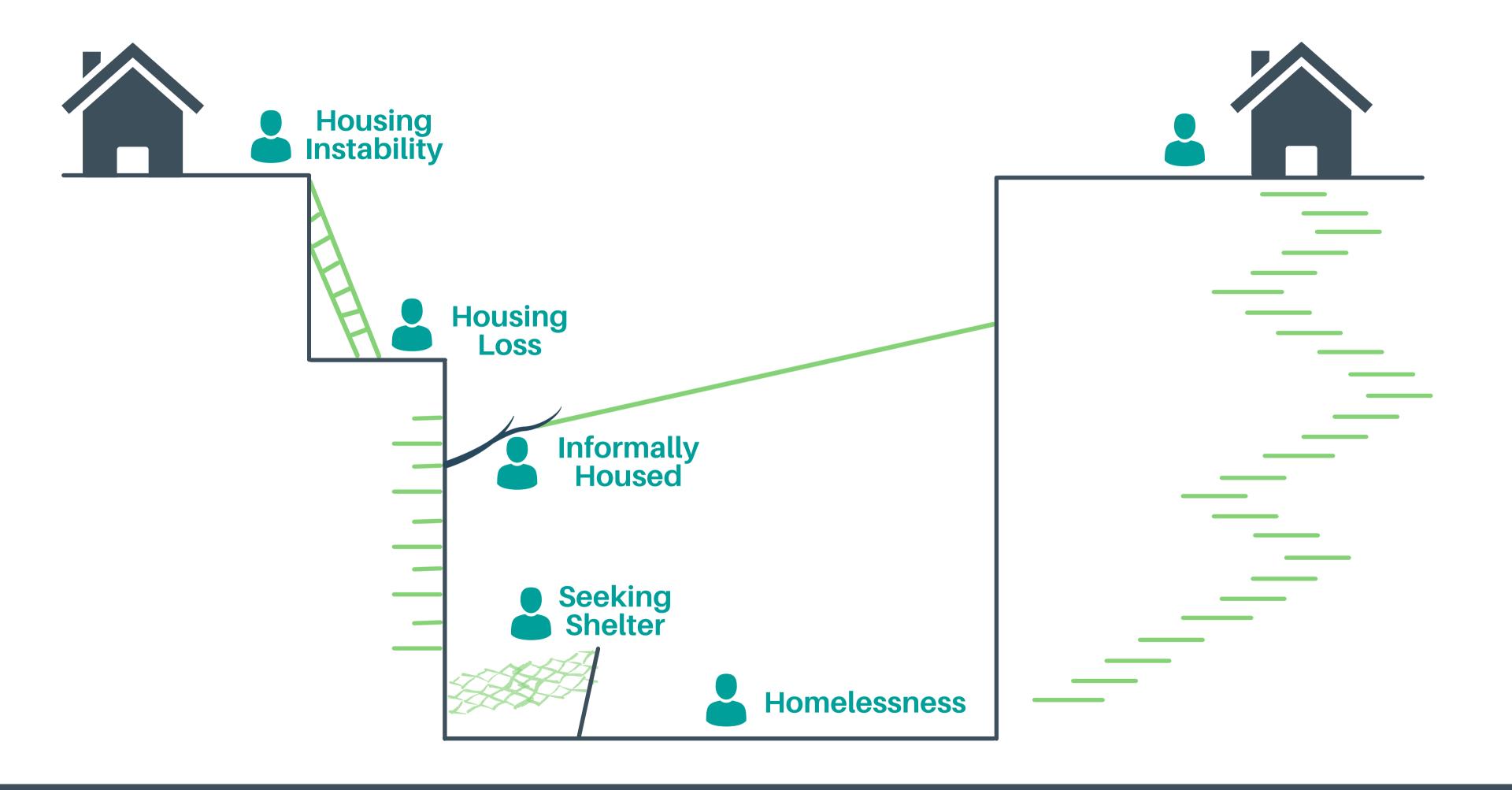


RAPID REHOUSING



PERMANENT SUPPORTIVE HOUSING







# STREET OUTREACH



Our Path Home

**OUTREACH** 

# What We Do





Photo Credit KIVI

Photo Credit Brian Myrick, Idaho Press

# How We Help

- unhoused in Boise/Ada County
- The "invisible homeless"
- Chronic homelessness
- Not engaged in services



Photo Credit KIVI



Photo Credit Brian Myrick, Idaho Press

# CHALLENGES



Stock Photos





# **STORIES**











Our Path Home

HOUSING CRISIS HOTLINE



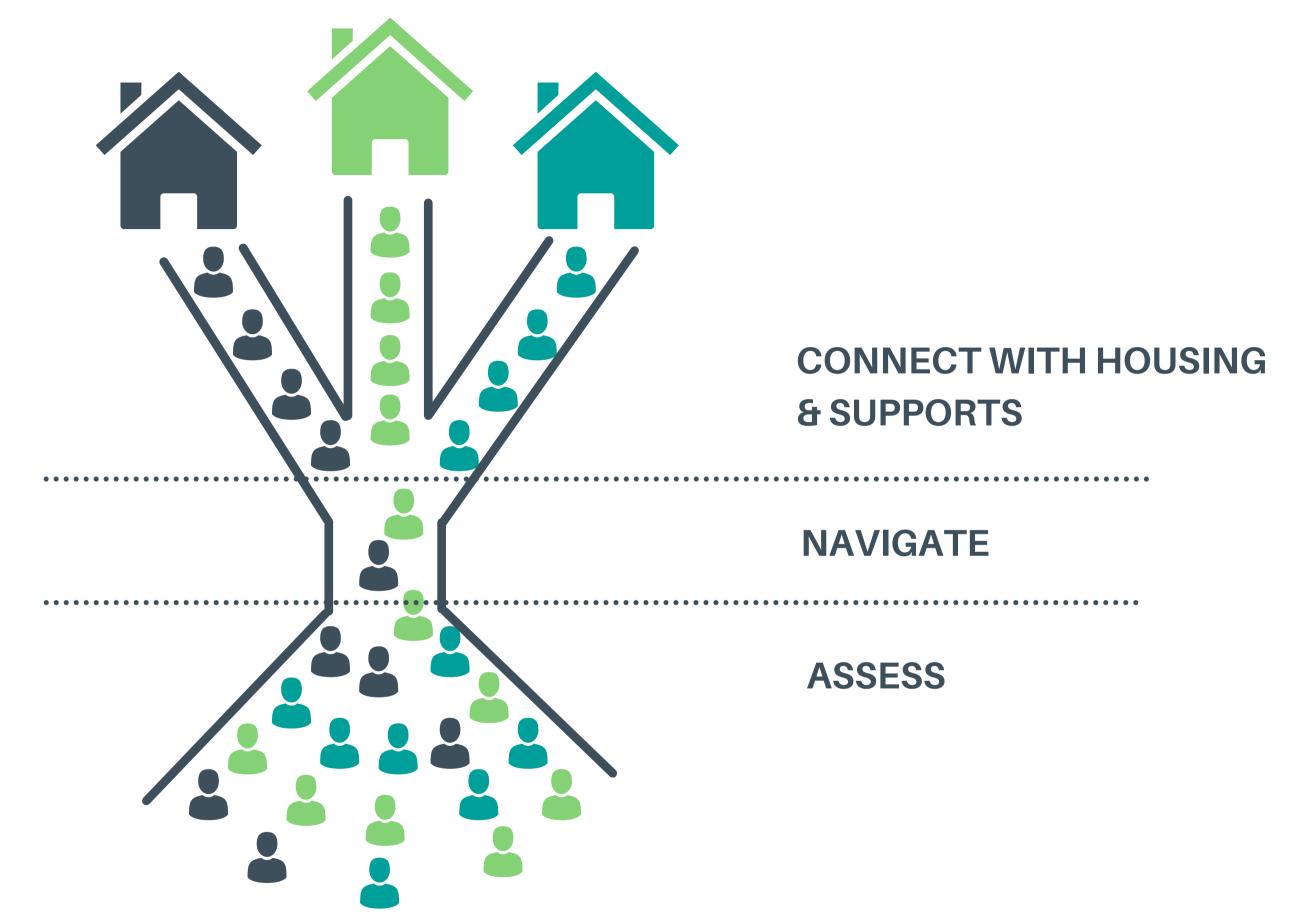
IF YOU ARE EXPERIENCING A HOUSING CRISIS - WE ARE HERE TO HELP.

Call us for **RESOURCES**, **INFORMATION** & **SUPPORT** 

**208-336-HOME** (4663)



Our Path Home



# Terry Reilly Health Services

#### A Community Health Center in operation for 50 years



What we do: Prioritize high-need, disparate or underserved communities and populations, emerging community health needs, and social determinant impacting health

#### Who we serve:

- Uninsured, Medicaid/Medicare, private insurance
- Sliding and nominal fee schedule, based on ability to pay
- Health Care for the Homeless
- Migrant Health Center

#### **Services:**

- Primary Care, Urgent Care
- Dental
- Psychiatry
- Pharmacy
- Behavioral Health and Substance Misuse
- Support Services
  - Medical setting navigation, nutrition, translation
  - Supportive housing care management, ACT team



### **Poor Health Housing Instability Poor Health**



- Exposure
- Hygiene
- High stress
- Lack of safety
- Recovery difficult
- Diet
- Routine/structure
- Trust/Engagement
- Access
- Trauma



# Health Conditions among People Experiencing Homelessness in Comparison to the General US Population

18%	Diabetes	9%
50%	Hypertension	29%
35%	Heart Attack	17%
20%	HIV	1%
36%	Hepatitis C	1%
49%	Depression	8%
58%	Substance Misuse	16%

Source: Health Center Patient Survey (HCPS) 2009 – <a href="https://www.nhchc.org">www.nhchc.org</a> February 2019 Homelessness & Health: What's the Connection?

# **Models of Support Services**



**Community Based** 

Site Based

Intensive CM	CHOIS program (voucher plus CM)	
Team Based Care		New Path Community Housing (housing plus support)

#### On site - Team Based Support at New Path Community Housing





Peer Support

Care manager

Specialist

Residential Support Staff

Nurse

**RESIDENT** 

Social Worker

Access to Healthcare resources at

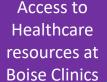
Property Management

> Housing Authority









#### **Care Manager – Supports residents with homes throughout the** community









Community support

Community support

**RESIDENT** 

Community support

Access to Healthcare resources at **Boise Clinics** 

Care manager

Community support

Community support

Multiple PM's

Housing Authority

# **Support Services**



#### **Tenancy Supports**

- Housing Search Assistance
- Collecting documents to apply for housing
- Completing housing applications
- Reasonable Accommodations/Recertifications
- Advocacy
- Acquiring furniture, cleaning supplies, etc.
- Eviction prevention (e.g. payee or cleaning services)
- Housing Authority liaison
- Property manager relationship management
- Cleaning/organizing living space

#### **Additional Care Supports**

- Problem solving
- Crisis management
- Access food, transportation, health care resources
- Coordinate with other community providers
- Care transition (hospitals, skilled nursing, jail)
- Activity and support groups
- Independent living skill building
- Transportation
- Linking to education, job skills training and employment
- Resident council
- Mental health and Substance misuse counseling

# HOUSING AFFORDABILITY

"I am a senior and have friends on disability They are selling the rentals out from under my friends with very little time to relocate. They do not have the funds to rent a high end apartment. Where are they going to live?"

"a [rent] increase from \$1,167.00 to \$1,778 marking an increase of 52% over the course of six months. [...] I know my situation is not unique. The housing/rental prices [in Boise] have become unmanageable for the majority of the local working class."

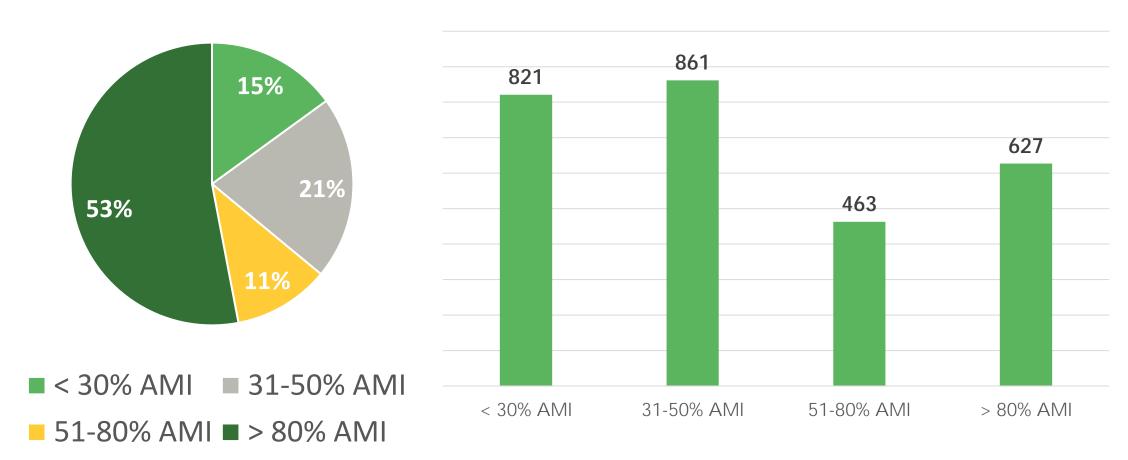
# **NEW UNITS NEEDED BY 2030**

	Annual Need	Total Needed by 2030
Ada County	6,684	66,839
City of Boise	2,773	27,725

## CITY OF BOISE: HOUSING NEED BY INCOME

#### POPULATION BY INCOME

#### UNITS NEEDED EACH YEAR BY INCOME



SOURCE: American Community Survey/Census and Homeless Management Information System

## HOUSING AFFORDABILITY BUDGET FORECAST

Source	Amount	Description
City of Boise	\$20M	Investment and incentives (~\$10M) Supportive housing (\$10M) Campaign to End Family Homelessness (\$2M) Land (\$???)
Partner Resources	\$ ???	HOME, CDBG, ARP, HOME- ARPHTF, LIHTC, bonds, vouchers, etc

# CITY'S PRIORITIES + STRATEGIES

- Increase Production of Affordable Housing
  - Engage + incent market rate developers
  - Invest in multi-family
  - Density + equity
- Preserve Affordable Housing
  - Property owner partnership program
  - Revolving Loan Fund
  - Partner w/ mission-oriented developers
- House the Unhoused
  - Implement the supportive housing action plan
  - Implement the Campaign to End Family Homelessness

# KEY TAKEAWAYS + CONSIDERATIONS

- A lot of production but not enough to serve those with lower incomes
- 77% of the annual need is for housing affordable to those 80% or less of the area median income
- Housing affordable to these households is hard to build:
  - Land, unit mix + size, capital stack, gap financing, timing + phasing (pipeline)
- Land availability necessitates more dense development
- Specialized populations have unique needs